


Bremas Ersce S.p.A.

Via Castellazzo 9 – 20040 Cambiago (MI) Tel +39 02 95651611 Fax +39 02 95651639 www.bremas.it info@bremas.it ISO 9001 Certified Quality System

Cod. IBX1503022UABMC





Standard and Approvals

Switch according to IEC 60947-3:2021



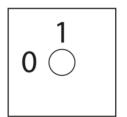
Technical features: Enclosure

- ABS double insulation thermoplastic enclosure, UV resistant
- Grey plate 36x36 mm and black padlockable knob (up to 3 padlocks)
- Switching angle: 90°
- Cover interlock in "ON" position
- · Front drive
- · IP65 Protection degree
- Fixing enclosure: 4 screws at 60x115 mm or 97x142 mm
- Cover fixing screws tightening torque: 1,4 Nm ±10%
- 8x MC4 connectors (4x each side), model STAUBLI EVO2 reference 32.0347P0001 and 32.0346P0001
- IN+/- and OUT+/- markings

Technical features: DC disconnect switch

- Rated operational current in the enclosure (le): 50 A
- Rated operational voltage in the enclosure (Ue): 1000 V
- · Rated thermal current (Ith): 50 A
- Rated insulation voltage (Ui): 1500 V
- Switching angle: 90°
- Class V0 self-extinguishing thermoplastic housing
- Assembled with metal shaft to ensure maximum operating reliability

Position



Electrical diagram

Layer	1	2	3	4
Marking	-2	+2	-1	+1
	0-0-0			
Marking	-2	+2	-1	+1
0 / OFF				
I/ON	Х	Х	Χ	Х



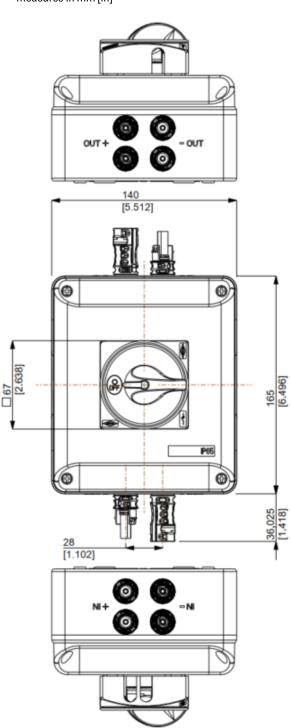
Bremas Ersce S.p.A.

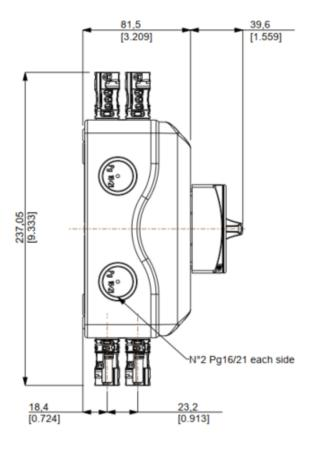
Via Castellazzo 9 – 20040 Cambiago (MI) Tel +39 02 95651611 Fax +39 02 95651639 www.bremas.it info@bremas.it ISO 9001 Certified Quality System

Cod. IBX1503022UABMC

Dimensions

measures in mm [in]







Bremas Ersce S.p.A.

Via Castellazzo 9 – 20040 Cambiago (MI) Tel +39 02 95651611 Fax +39 02 95651639 www.bremas.it info@bremas.it ISO 9001 Certified Quality System

IBX1503022UABMC

Technical data of the DC disconnect switch

Utilization category			PV1 (DC-21B)	PV2	
Rated operational voltage	Ue	V dc	1500	1500	
Rated operational current	le	A dc	20	8	
Rated operational voltage (second rating)	Ue	V dc	1300	1300	
Rated operational current (second rating)	le	A dc	25	10	
Rated operational voltage (third rating)	Ue	V dc	1250	1250	
Rated operational current (third rating)	le	A dc	30	12	
Rated operational voltage (fourth rating)	Ue	V dc	1000	1000	
Rated operational current (fourth rating)	le	A dc	50	20	
Rated operational voltage (fifth rating)	Ue	V dc	800	800	
Rated operational current (fifth rating)	le	A dc	-	30	
Rated operational voltage (sixth rating)	Ue	V dc	700	700	
Rated operational current (sixth rating)	le	A dc	-	40	
Rated thermal current	Ith	Α	50		
DC Poles		Nr.	4		
Rated conditional short-circuit current		kA	5		
Rated insulation voltage	Ui	V dc	1500		
Rated impulse withstand voltage	Uimp	kV	8		
Rated short-time withstand current (1 s)	lcw	Α	780		
Rated short-circuit making capacity	Icm	kA	1,4		
Power loss per layer at 20 A / 50 A		W	0,2 / 1,25		
Maximum size of the fuse for the short-circuit protection	gPV	Α	50		
Ambient conditions					
Pollution degree ins.			2		
Operational ambient temperature		°C	-30 ÷ +50		
Storage ambient temperature		°C	-30 ÷ +85		
Damp heat test IEC 60068-2-30			90-100% RH at +55 °C		





Dimensions

